CS 425 / ECE 428 Distributed Systems Fall 2018

Indranil Gupta (Indy)

Lecture 13: Snapshots

Here's a Snapshot



Distributed Snapshot

- More often, each country's representative is sitting in their respective capital, and sending messages to each other (say emails).
- How do you calculate a "global snapshot" in that distributed system?
- What does a "global snapshot" even mean?

In the Cloud

- In a cloud: each application or service is running on multiple servers
- Servers handling concurrent events and interacting with each other
- The ability to obtain a "global photograph" of the system is important
- Some uses of having a global picture of the system
 - *Checkpointing*: can restart distributed application on failure
 - Garbage collection of objects: objects at servers that don't have any other objects (at any servers) with pointers to them
 - Deadlock detection: Useful in database transaction systems
 - Termination of computation: Useful in batch computing systems like Folding@Home, SETI@Home

What's a Global Snapshot?

Global Snapshot = Global State =

Individual state of each process in the distributed system

+

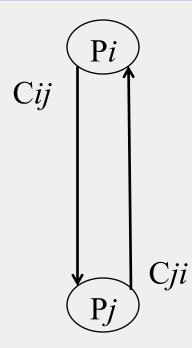
Individual state of each communication channel in the distributed system

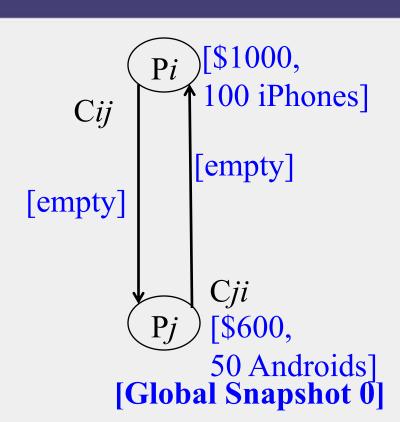
- Capture the instantaneous *state* of <u>each process</u>
- And the instantaneous *state* of <u>each communication</u> <u>channel</u>, i.e., *messages* in transit on the channels

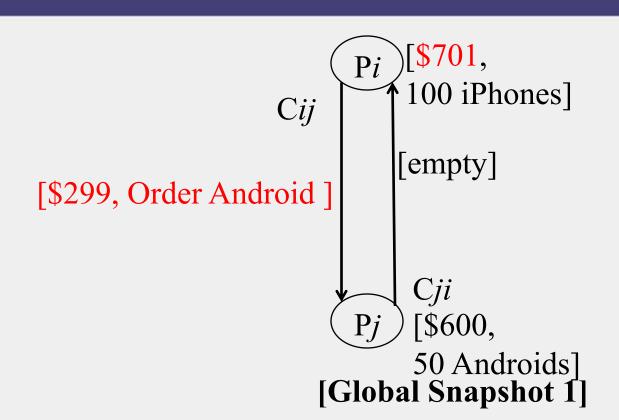
Obvious First Solution

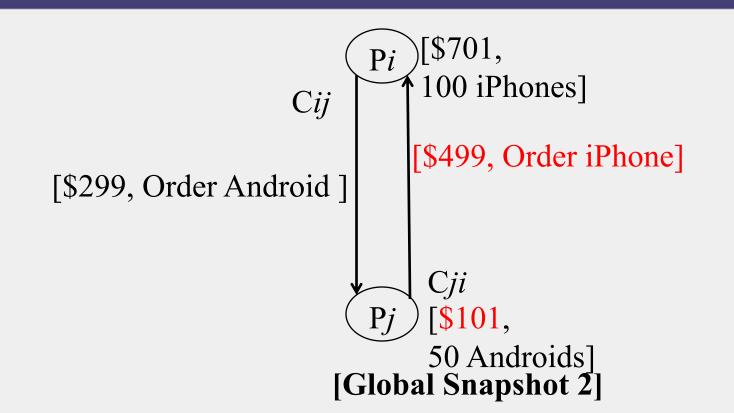
- Synchronize clocks of all processes
- Ask all processes to record their states at known time t
- Problems?
 - Time synchronization always has error
 - Your bank might inform you, "We lost the state of our distributed cluster due to a 1 ms clock skew in our snapshot algorithm."
 - Also, does not record the state of messages in the channels
- Again: synchronization not required causality is enough!

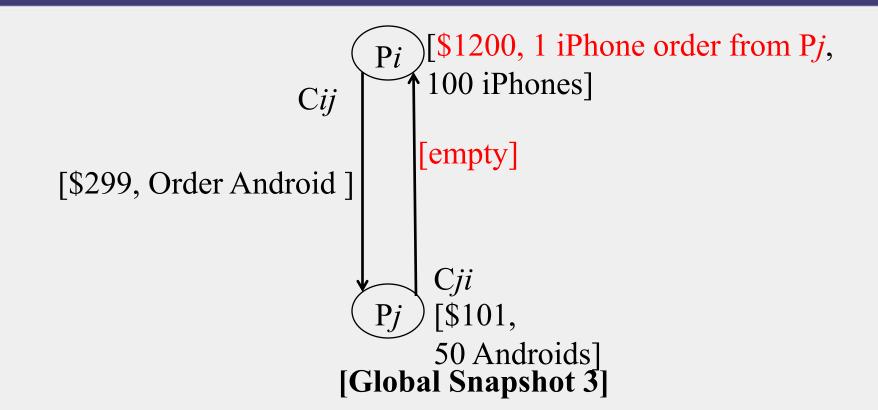
Example

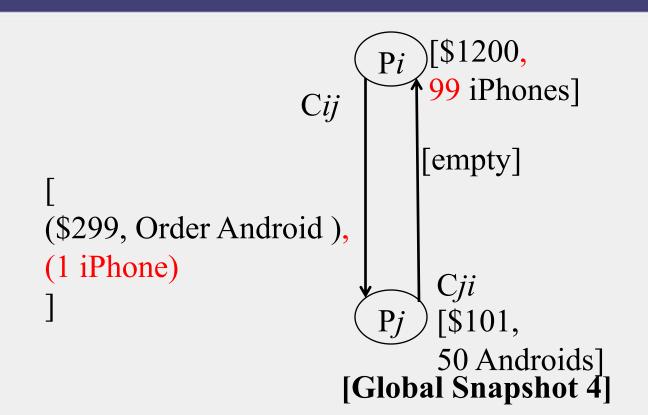


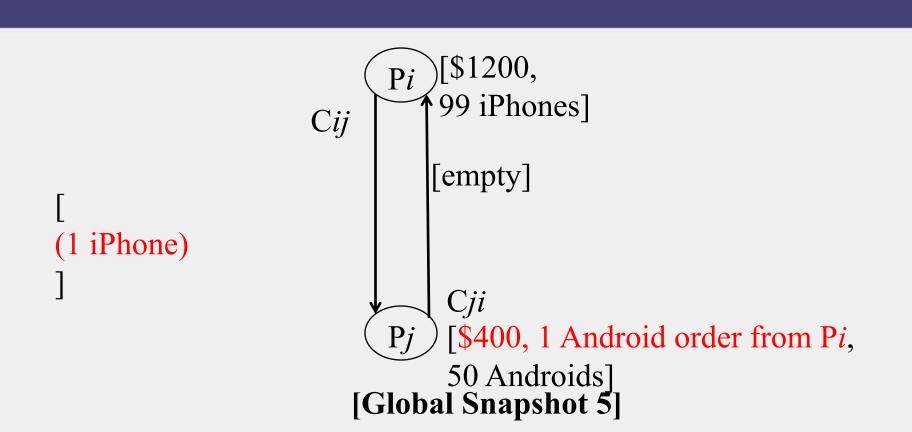


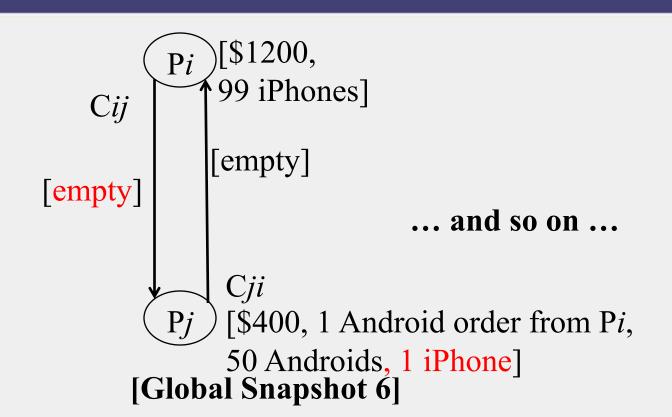












Moving from State to State

- Whenever an event happens anywhere in the system, the global state changes
 - Process receives message
 - Process sends message
 - Process takes a step
- State to state movement obeys causality
 - Next: Causal algorithm for Global Snapshot calculation

System Model

- Problem: Record a global snapshot (state for each process, and state for each channel)
- System Model:
 - N processes in the system
 - There are two uni-directional communication channels between each ordered process pair : $Pj \rightarrow Pi$ and $Pi \rightarrow Pj$
 - Communication channels are FIFO-ordered
 - First in First out
 - No failure
 - All messages arrive intact, and are not duplicated
 - Other papers later relaxed some of these assumptions

Requirements

- Snapshot should not interfere with normal application actions, and it should not require application to stop sending messages
- Each process is able to record its own state
 - Process state: Application-defined state or, in the worst case:
 - its heap, registers, program counter, code, etc. (essentially the coredump)
- Global state is collected in a distributed manner
- Any process may initiate the snapshot
 - We'll assume just one snapshot run for now

Chandy-Lamport Global Snapshot Algorithm

- First, Initiator Pi records its own state
- Initiator process creates special messages called "Marker" messages
 - Not an application message, does not interfere with application messages
- for j=1 to N except i
 - Pi sends out a Marker message on outgoing channel C_{ii}
 - (*N-1*) channels
 - Starts recording the incoming messages on each of the incoming channels at Pi: C_{ji} (for j=1 to N except i)

Chandy-Lamport Global Snapshot Algorithm (2)

Whenever a process Pi receives a Marker message on an incoming channel C_{ki}

- if (this is the first Marker Pi is seeing)
 - Pi records its own state first
 - Marks the state of channel C_{ki} as "empty"
 - for j=1 to N except i
 - Pi sends out a Marker message on outgoing channel C_{ii}
 - Starts recording the incoming messages on each of the incoming channels at Pi: C_{ji} (for j=1 to N except i and k)
- else // already seen a Marker message
 - Mark the state of channel C_{ki} as all the messages that have arrived on it since recording was turned on for C_{ki}

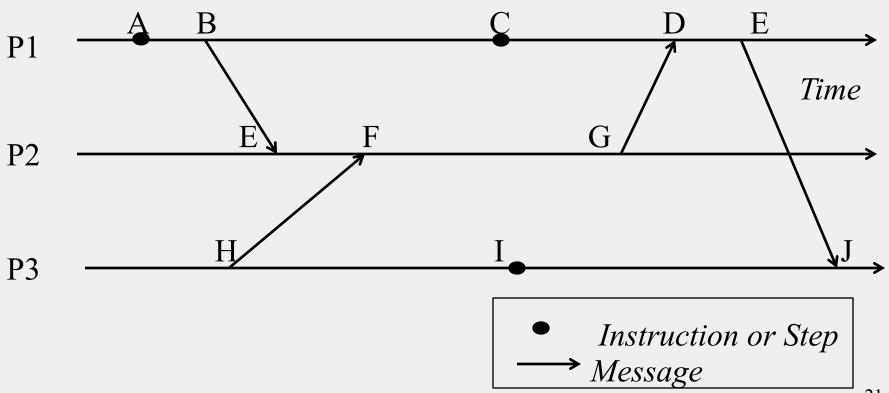
Chandy-Lamport Global Snapshot Algorithm (3)

The algorithm terminates when

- All processes have received a Marker
 - To record their own state
- All processes have received a Marker on all the (*N-1*) incoming channels at each
 - To record the state of all channels

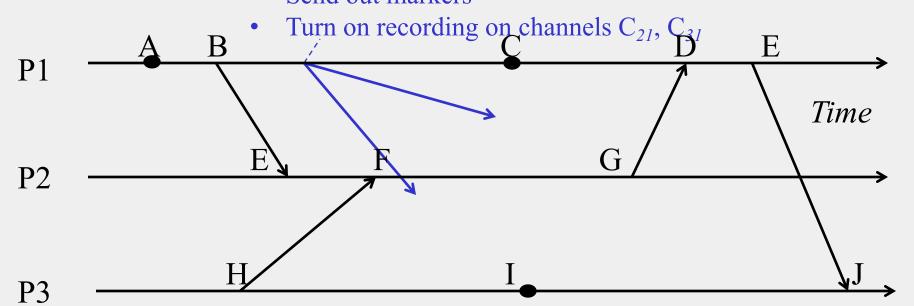
Then, (if needed), a central server collects all these partial state pieces to obtain the full global snapshot

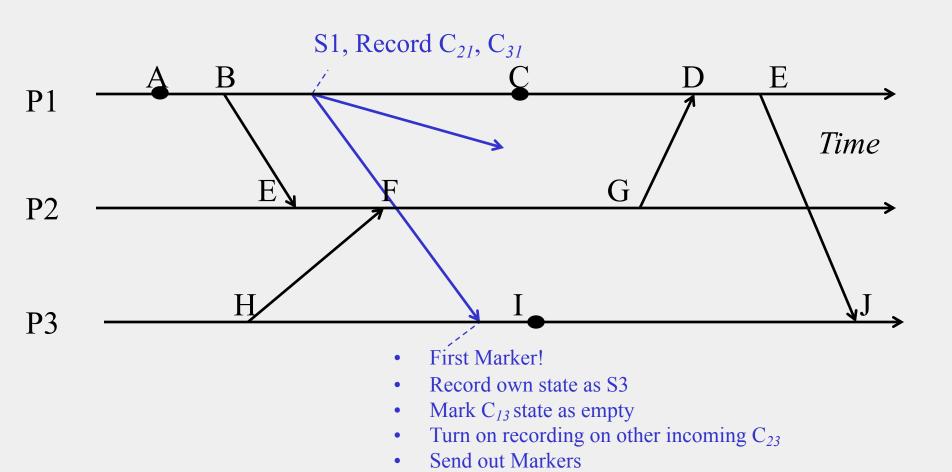
Example

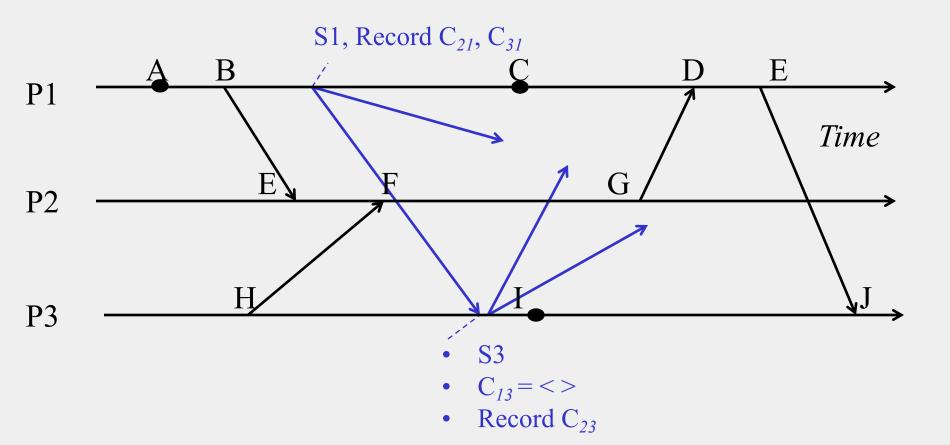


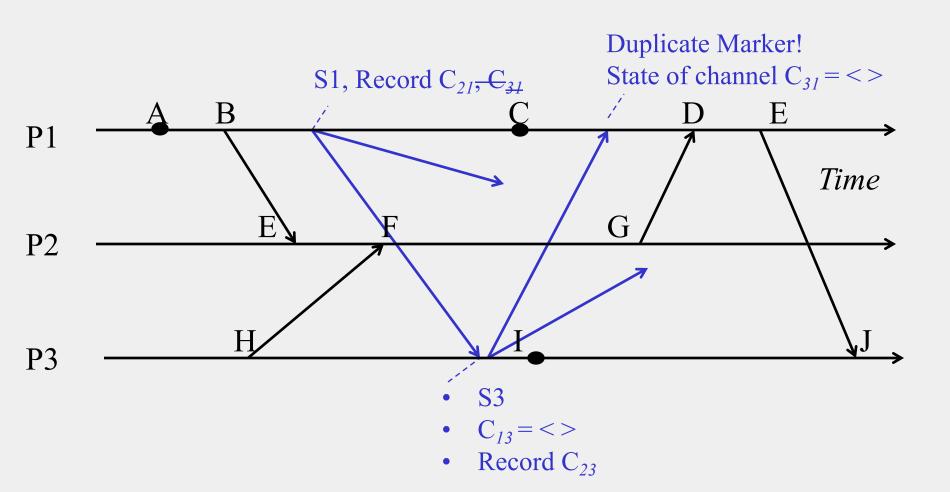


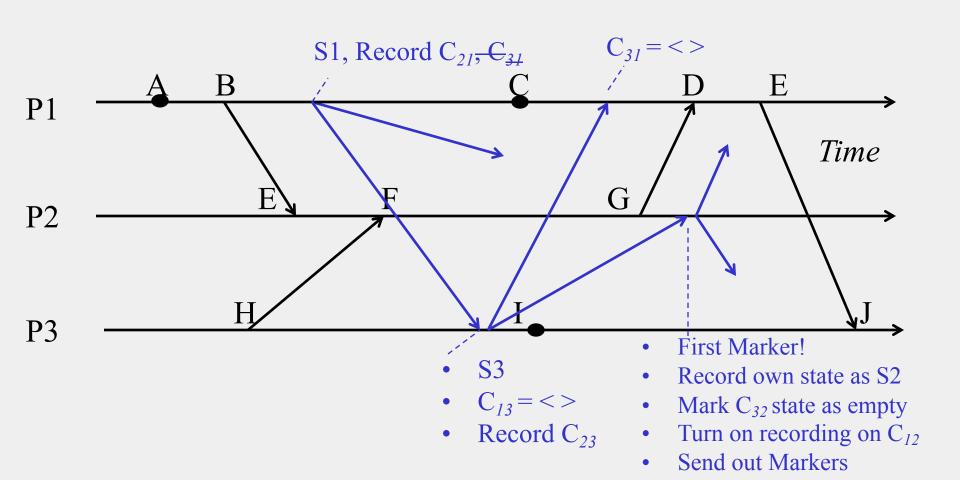
- Record local state S1,
- Send out markers

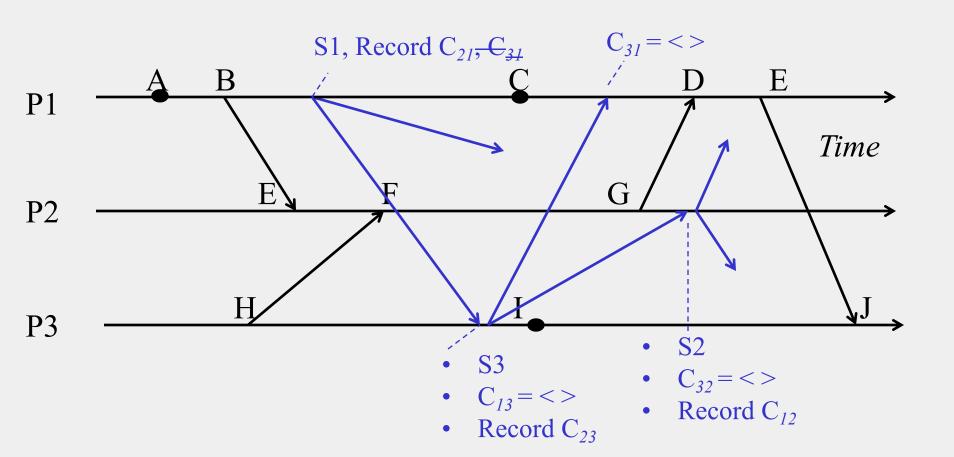


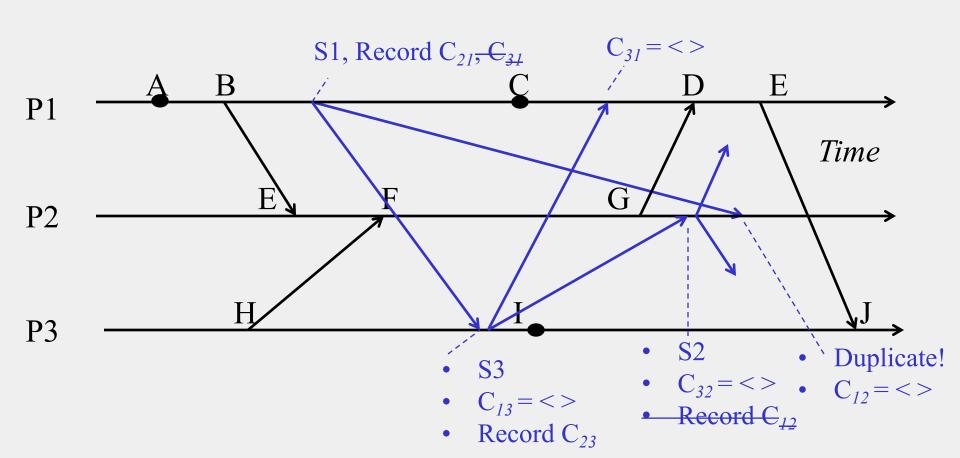


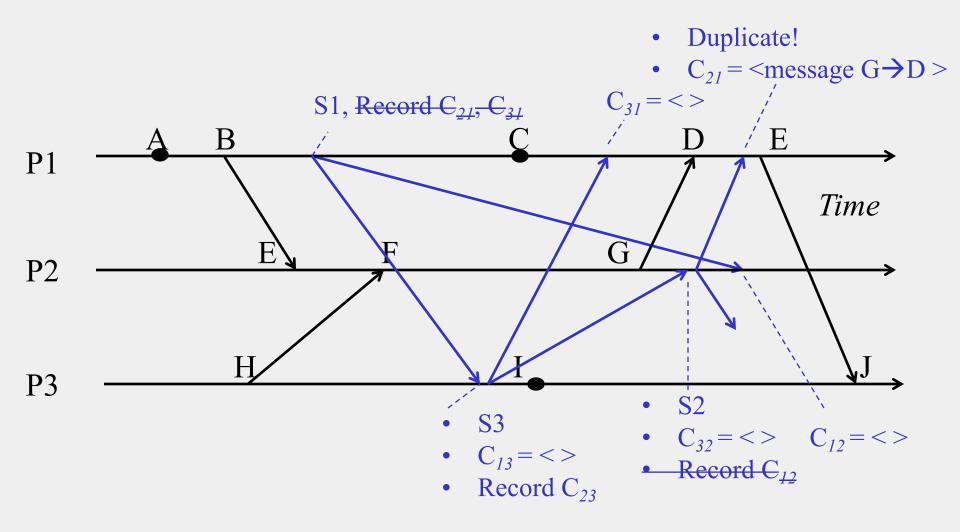


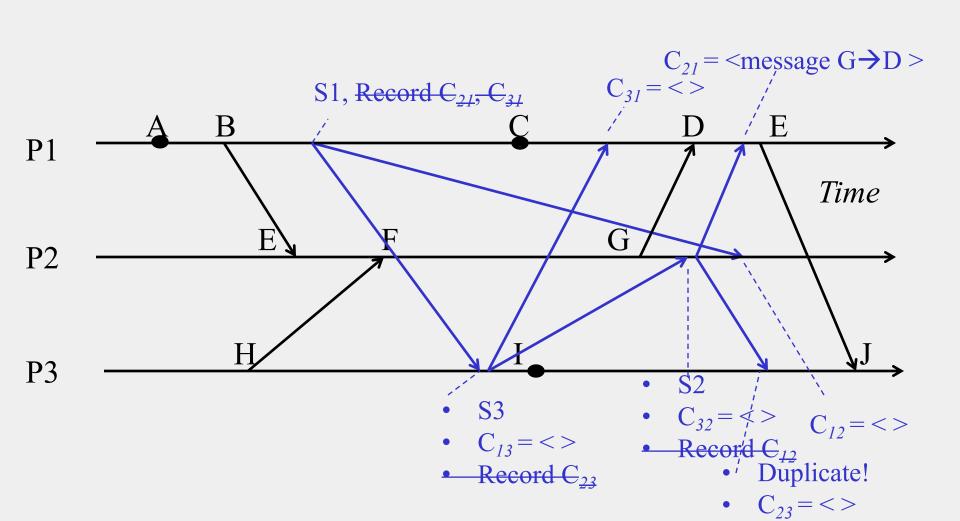


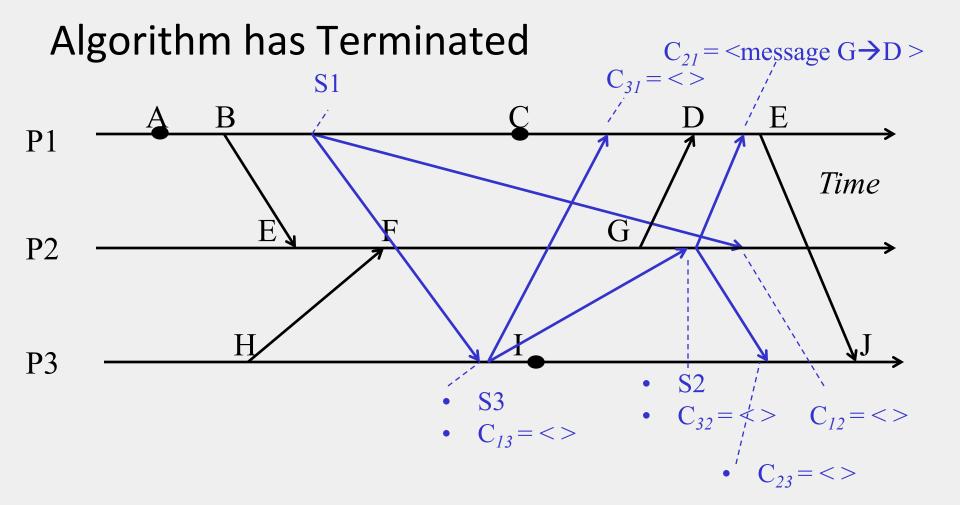




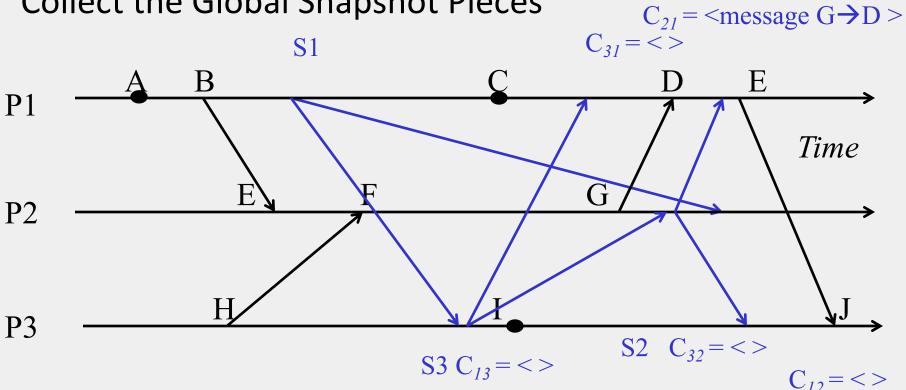








Collect the Global Snapshot Pieces



$$C_{23} = <>$$

Next

- Global Snapshot calculated by Chandy-Lamport algorithm is causally correct
 - What?

Cuts

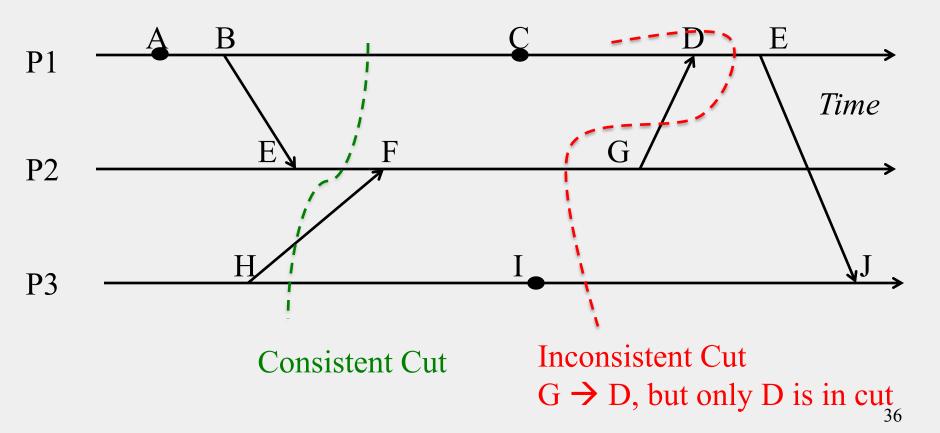
- Cut = time frontier at each process and at each channel
- Events at the process/channel that happen before the cut are "in the cut"
 - And happening after the cut are "out of the cut"

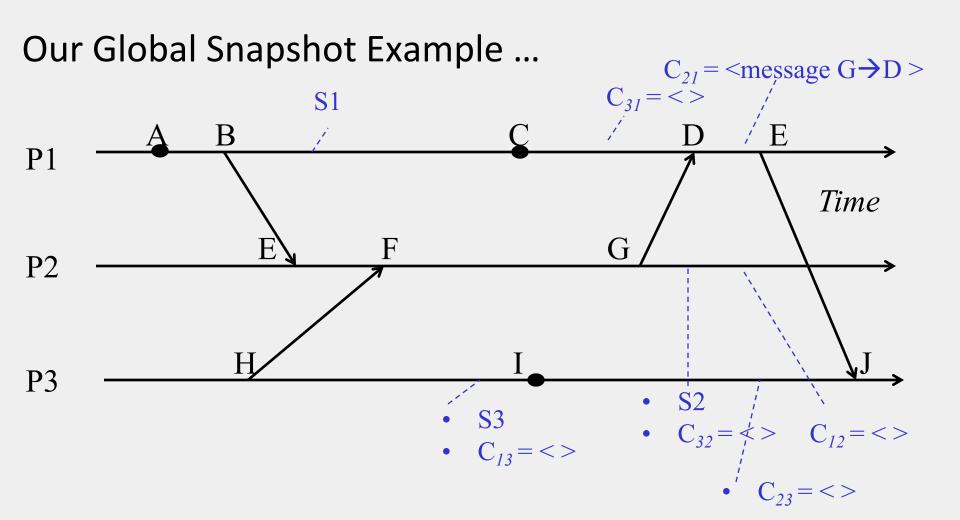
Consistent Cuts

Consistent Cut: a cut that obeys causality

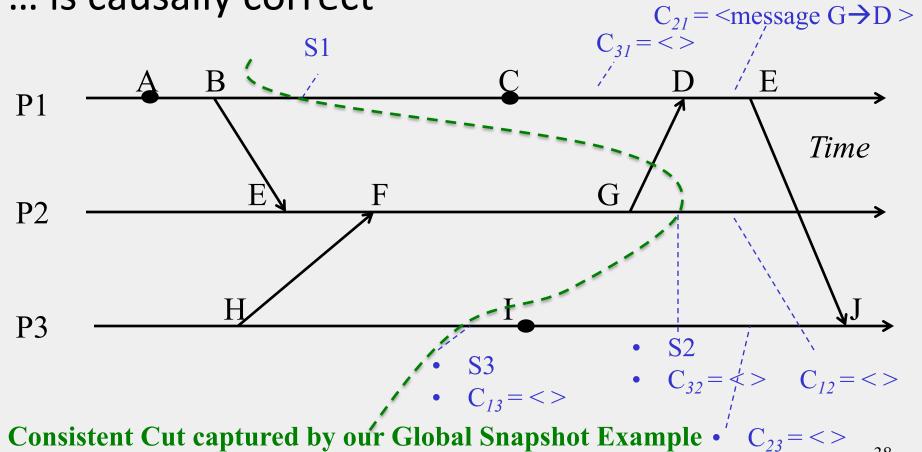
- A cut C is a consistent cut if and only if: for (each pair of events e, f in the system)
 - Such that event e is in the cut C, and if $f \rightarrow e$ (f happens-before e)
 - Then: Event f is also in the cut C

Example





... is causally correct



In fact...

• Any run of the Chandy-Lamport Global Snapshot algorithm creates a consistent cut

Chandy-Lamport Global Snapshot algorithm creates a consistent cut

Let's quickly look at the proof

- •Let e_i and e_j be events occurring at Pi and Pj, respectively such that
 - $e_i \rightarrow e_i$ (e_i happens before e_i)
- •The snapshot algorithm ensures that
 - if e_i is in the cut then e_i is also in the cut.
- That is: if $e_i \rightarrow \langle Pj \text{ records its state} \rangle$, then
 - it must be true that $e_i \rightarrow \langle Pi \text{ records its state} \rangle$.

Chandy-Lamport Global Snapshot algorithm creates a consistent cut

- if $e_j \rightarrow \langle Pj \text{ records its state} \rangle$, then it must be true that $e_i \rightarrow \langle Pi \text{ records its state} \rangle$.
 - By contradiction, suppose $e_j \rightarrow \langle Pj \text{ records its state} \rangle$ and $\langle Pi \text{ records its state} \rangle \rightarrow e_i$
 - Consider the path of app messages (through other processes) that go from $e_i \rightarrow e_j$
 - Due to FIFO ordering, markers on each link in above path will precede regular app messages
 - Thus, since $\langle Pi \text{ records its state} \rangle \rightarrow e_i$, it must be true that Pj received a marker before e_i
 - Thus e_i is not in the cut => contradiction

Next

• What is the Chandy-Lamport algorithm used for?

"Correctness" in Distributed Systems

- Can be seen in two ways
- Liveness and Safety
- Often confused it's important to distinguish from each other

Liveness

- Liveness = guarantee that something good will happen, eventually
 - Eventually == does not imply a time bound, but if you let the system run long enough, then ...

Liveness: Examples

- Liveness = guarantee that something good will happen, eventually
 - Eventually == does not imply a time bound, but if you let the system run long enough, then ...

Examples in Real World

- Guarantee that "at least one of the atheletes in the 100m final will win gold" is liveness
- A criminal will eventually be jailed

• Examples in a Distributed System

- Distributed computation: Guarantee that it will terminate
- "Completeness" in failure detectors: every failure is eventually detected by some non-faulty process
- In Consensus: All processes eventually decide on a value

Safety

• Safety = guarantee that something bad will never happen

Safety: Examples

- Safety = guarantee that something bad will never happen
- Examples in Real World
 - A peace treaty between two nations provides safety
 - War will never happen
 - An innocent person will never be jailed
- Examples in a Distributed System
 - There is no deadlock in a distributed transaction system
 - No object is orphaned in a distributed object system
 - "Accuracy" in failure detectors
 - In Consensus: No two processes decide on different values

Can't we Guarantee both?

- Can be difficult to satisfy both liveness and safety in an asynchronous distributed system!
 - Failure Detector: Completeness (Liveness) and Accuracy (Safety) cannot both be guaranteed by a failure detector in an asynchronous distributed system
 - Consensus: Decisions (Liveness) and correct decisions (Safety) cannot both be guaranteed by any consensus protocol in an asynchronous distributed system
 - Very difficult for legal systems (anywhere in the world) to guarantee that all criminals are jailed (Liveness) and no innocents are jailed (Safety)

In the language of Global States

- Recall that a distributed system moves from one global state to another global state, via causal steps
- Liveness w.r.t. a property Pr in a given state S means
 - S satisfies Pr, or there is some causal path of global states from S to S' where S' satisfies Pr
- Safety w.r.t. a property Pr in a given state S means
 S satisfies Pr, and all global states S' reachable from S also satisfy Pr

Using Global Snapshot Algorithm

- Chandy-Lamport algorithm can be used to detect global properties that are stable
 - Stable = once true, stays true forever afterwards
- Stable Liveness examples
 - Computation has terminated
- Stable Non-Safety examples
 - There is a deadlock
 - An object is orphaned (no pointers point to it)
- All stable global properties can be detected using the Chandy-Lamport algorithm
 - Due to its causal correctness

Summary

- The ability to calculate global snapshots in a distributed system is very important
- But don't want to interrupt running distributed application
- Chandy-Lamport algorithm calculates global snapshot
- Obeys causality (creates a consistent cut)
- Can be used to detect stable global properties
- Safety vs. Liveness

Announcements

- Midterm next Tuesday (10/16)
- Locations:
 - DCL 1320: if your last name starts with A-L
 - 1GH-100: if your last name starts with M-Z
 - 100 Gregory Hall (810 S. Wright St., Urbana)
- Material through lecture 12 (Time and Ordering)

Announcements (2)

- No lecture this Thursday 10/11
- BUT
 - View Four lecture videos on website (included in syllabus, though not midterm)
 - Solve rest of Practice Midterm