# Chapter 2: Memory Hierarchy Design

Introduction (Section 2.1, Appendix B)

Caches

Review of basics (Section 2.1, Appendix B)

Advanced methods

Main Memory

Virtual Memory

# Memory Hierarchies: Key Principles

Make the common case fast

# Principle of Locality

Temporal locality

Spatial locality

Examples:

 $\triangleright$ 

# Smaller is Faster

Registers are fastest memory

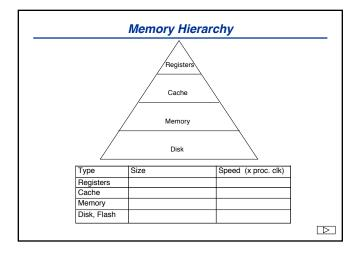
Smallest and most expensive

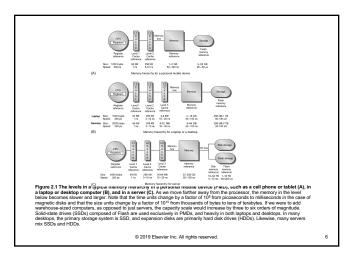
Static RAMs are faster than DRAMs

10X faster

10X less dense

DRAMs are faster than disk, flash





# **Memory Hierarchy Terminology**

Block

Minimum unit that may be present Usually fixed length

Hit - Block is found in upper level

Miss - Not found in upper level

Miss ratio - Fraction of references that miss

Hit Time - Time to access the upper level

Miss Penalty

Time to replace block in upper level, plus the time to deliver the block to the CPU

Access time - Time to get first word

Transfer time – Time for remaining words

# **Memory Hierarchy Terminology**

Memory Address

**Block Names** 

Cache: Line VM: Page

# **Memory Hierarchy Performance**

Indirect measures of time can be misleading

MIPS can be misleading

So can Miss ratio

Average (effective) access time is better

 $t_{avg} =$ 

Example:

 $t_{hit} = 1$ 

 $t_{miss} = 20$ miss ratio = .05

t<sub>ava</sub> =

Effective access time is still an indirect measure

 $\triangleright$ 

## Example

Poor question:

Q: What is a reasonable miss ratio?

A: 1%, 2%, 5%, 10%, 20% ???

A better question

Q: What is a reasonable  $t_{avg}$  ?

(assume  $t_{cache} = 1$  cycle,  $t_{memory} = 20$  cycles)

A: 1.2, 1.5, 2.0 cycles

What's a reasonable  $t_{avg}$ ?

 $\triangleright$ 

# Example, cont.

Rearranging terms in

 $t_{avg} = t_{cache} + miss\ ratio \times t_{memory}$ 

to solve for miss ratios yields

 $miss = \underline{(t_{avg} - t_{cache})}$ 

Reasonable miss ratios (percent) - assume  $t_{cache} = 1$ 

$t_{memory}$ (cycles)	$t_{avg}$ (cycles)		
	1.2	1.5	2.0
2	10.0	25.0	50.0
20	1.0	2.5	5.0
200	0.1	0.25	0.5

Proportional to acceptable  $t_{avg}$  degradation Inversely proportional to  $t_{memory}$ 

# Basic Cache Questions

Block placement

Where can a block be placed in the cache?

Block Identification

How is a block found in the cache?

Block replacement

Which block should be replaced on a miss?

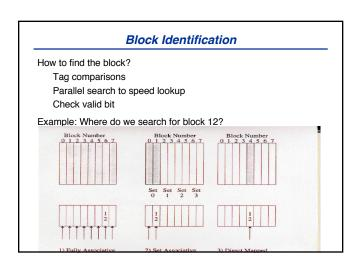
Write strategy

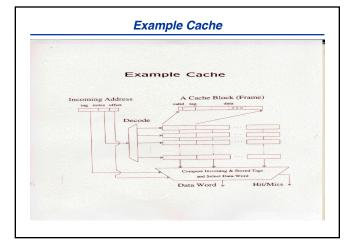
What happens on a write?

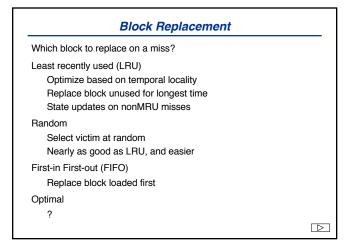
Cache Type

What type of information is stored in the cache?

# FullyAssociative Block goes in any block frame Directmapped Block goes in exactly one block frame ( Block frame # ) mod ( # of blocks ) SetAssociative Block goes in exactly one set ( Block frame # ) mod ( # of sets ) Example: Consider cache with 8 blocks, where does block 12 go?







#### Write Policies

Writes are harder

Reads done in parallel with tag compare; writes are not

Thus, writes are often slower

(but processor need not wait)

On hits, update memory?

Yes writethrough (storethrough)

No writeback (storein, copyback)

On misses, allocate cache block?

Yes write-allocate (usually used w/ writeback)

No no-write-allocate (usually used w/ writethrough)

#### Write Policies, cont.

### WriteBack

Update memory only on block replacement

Dirty bits used so clean blocks can be replaced without updating memory

Traffic/Reference =

Traffic/Reference =

Less traffic for larger caches

#### WriteThrough

Update memory on each write

Write buffers can hide write latency (later)

Keeps memory uptodate (almost)

Traffic/Reference =

## Cache Type

Unified (mixed)

Less costly

Dynamic response

Handles writes into Istream

Separate Instruction & Data (split, Harvard)

2x bandwidth

Place closer to I and D ports

Can customize

Poorman's associativity

No interlocks on simultaneous requests

Caches should be split if simultaneous instruction and data accesses are frequent (e.g., RISCs)

## Cache Type Example

Consider building (a)16K byte I & D caches, or (b) a 32K byte unified cache.

Let  $t_{cache}$  is one cycle,  $t_{memory}$  is 10 cycles.

(a) *Imiss* is 5 %, *Dmiss* is 6 %, 75 % of references are instruction fetches.

 $t_{avg} =$ 

(b) miss ratio is 4 %

 $t_{avg} =$ 

 $\triangleright$ 

# A Miss Classification (3Cs or 4Cs)

Cache misses can be classified as:

Compulsory (a.k.a. cold start)

The first access to a block

Capacity

Misses that occur when a replaced block is re-referenced

Conflict (a.k.a. collision)

Misses that occur because blocks are discarded because of the set-mapping strategy

Coherence (shared-memory multiprocessors)

Misses that occur because blocks are invalidated due to references by other processors