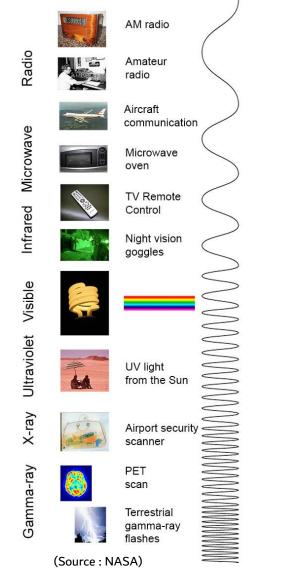
Light Sensors: Visible, IR, and UV

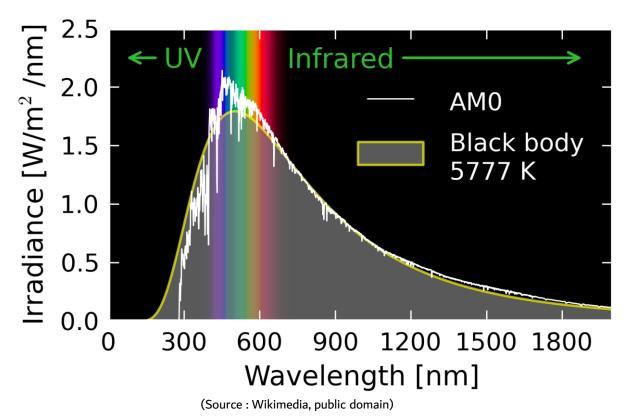
Ivan Velkovsky

The Electromagnetic Spectrum



- The EM spectrum encompasses all electromagnetic waves
- We split up the spectrum into different regions based on their energy
- Energy, frequency, and wavelength are all related
- We'll focus on IR, Visible, and UV

Visible light



- Wavelengths: ~750nm (Red) –
 350 nm (violet)
- The light that we can see
- Highest intensity light from the Sun's black body spectrum
- Different wavelengths are perceived as color
 - Human eye has 3 color receptors
 - An object's color is determined by its reflected, scattered, and emitted light

Infrared

- Wavelengths ~1mm 700nm
 - Some overlap between near-IR and visible i.e. in certain conditions people can see wavelengths up to 950nm
- Used in telecommunications
- Also useful for thermal sensing and imaging (black body radiation of living things is peaked in IR)




Objects that are opaque in the visible may be transparent in IR and vice-versa



Ultraviolet

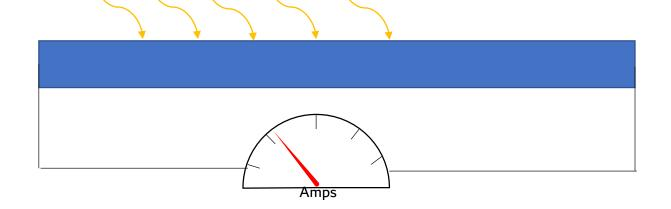
- Wavelengths 400nm 10nm
- Lowest energy ionizing radiation (light with enough energy to knock an electron off an atom) below 124 nm
- Causes many chemicals to fluoresce
 - Fluorescence a phenomenon where a material re-emits absorbed light at a lower wavelength
- Vital for many biological processes; some animals and plants have markings visible in the UV

(https://doi.org/10.1073/pnas.23147169)



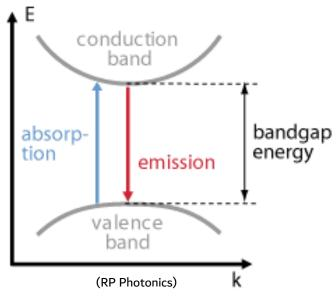
Photoelectric effect

- Light striking a material causes the emission of electrons
- Needs a certain minimum energy that is material-dependent (quantum mechanical effect! Einstein's 1921 Nobel prize)
- Higher intensity -> more photocurrent



Application: Photodiodes

- Semiconductor device with a particular bandgap energy (energy gap between filled and unfilled electron states)
- Light with energy corresponding to bandgap excites electron into conduction band
- These electrons are free to flow as current



Light sensors we have available

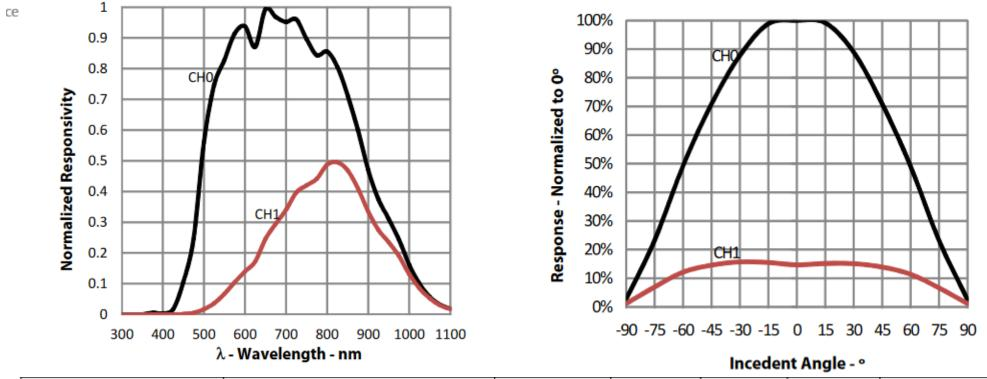
- Visible:
 - AS7341 Multi-spectrum light sensor
 - TSL2591 Light intensity meter (Has IR as well)
- UV:
 - Adafruit analog UV sensor (GUVA-S12SD)
- IR:
 - MLX90614 IR Thermometer, comes in 3V and 5V
 - TSOP38238 IR receiver

Visible sensors: AS7341 (Multichannel sensor)

Channel	Center Wavelength [nm] typical	Full Width Half Maximum [nm] typical	F1_256x F3_256x F4_256x F5_256x F3_256x F4_256x F5_256x F3_256x F4_256x
F1	415	26	Clear_512x —— NIR_64x —— Flicker_64x
F2	445	30	8
F3	480	36	
F4	515	39	8,0 egatic
F5	555	39	
F6	590	40	
F7	630	50	
F8	680	52	
NIR (Near IR)	910	n/a	p,0 2
Clear	Si response/non filtered	n/a	^g
FD (Flicker Detection)	Si response/non filtered	n/a	350 390 430 470 510 550 590 630 670 710 750 790 830 870 910 950 990 1030
			wavelength [nm]

Measured Spectral Responsivity Relative to F8⁽¹⁾

Visible sensors: TSL2591 (Intensity meter)

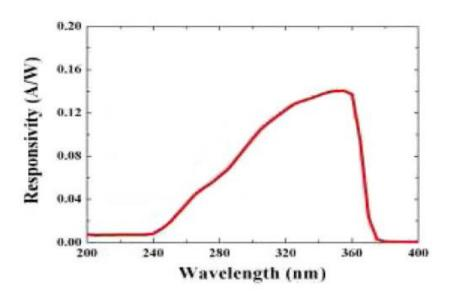


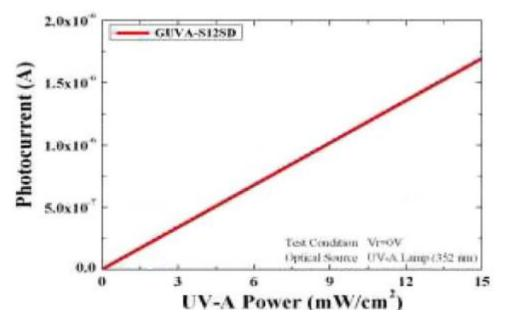
R _e Irradiance	White light ⁽²⁾ ATIME = 000b (100 ms)	CH0 CH1	264.1 34.9	counts/
1	$\lambda_{p} = 850 \text{ nm}^{(3)}$ ATIME = 000b (100 ms)	CH0 CH1	257.5 154.1	(μW/cm ²)

UV Sensor: GUVA-S12SD (Simple photodiode)

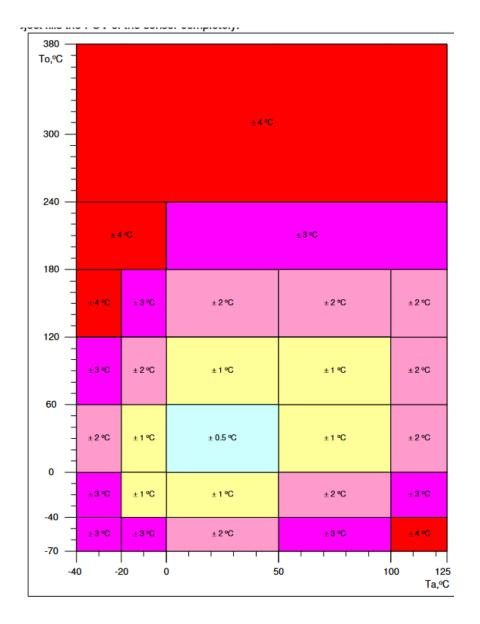
Characteristics (25°C)

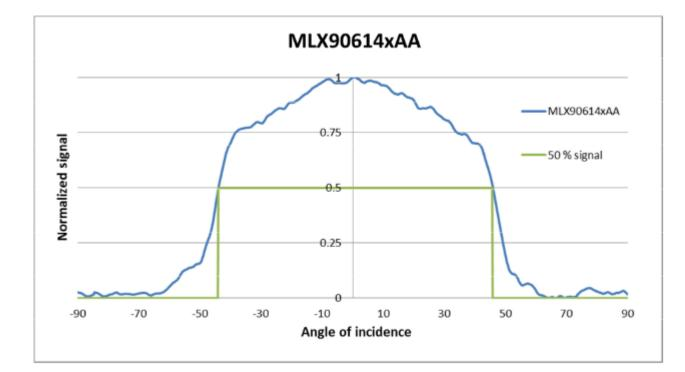
ltem	Symbol	Test Conditions	Min.	Тур.	Max.	Unit
Dark Current	I _D	V _R = 0.1 V	-	-	1	nA
Photo Current	I _{PD}	UVA Lamp, 1 mW/cm ²	-	113	-	nA
Flioto Cultent		1 UVI	-	26	-	nA
Temperature Coefficient	I _{TC}	UVA Lamp	-	0.08	-	% / °C
Responsivity	R	λ = 300 nm, V _R = 0 V	-	0.14	-	A/W
Spectral Detection Range	λ	10% of R	240	-	370	nm

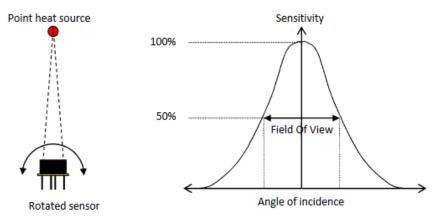




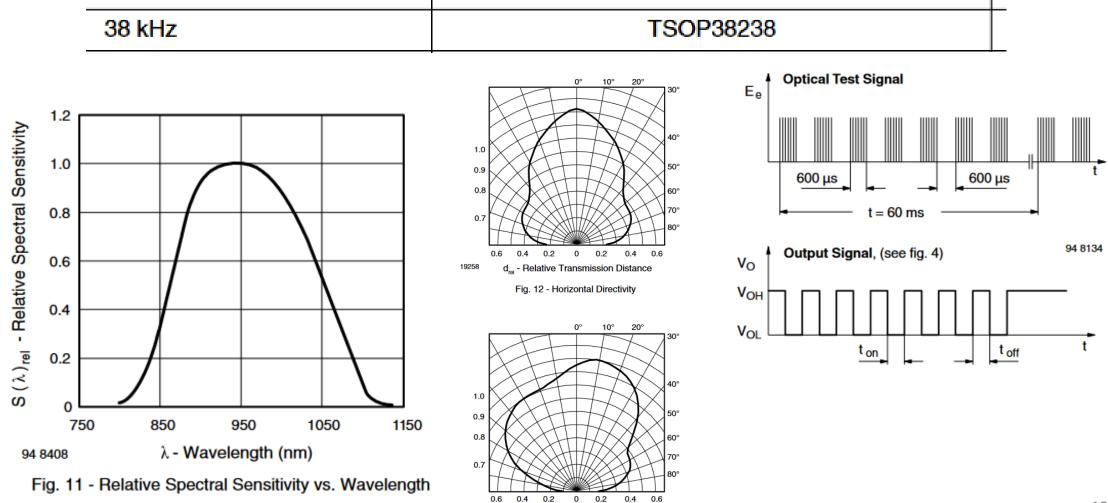
IR Sensors: MLX90614 (IR Thermometer)





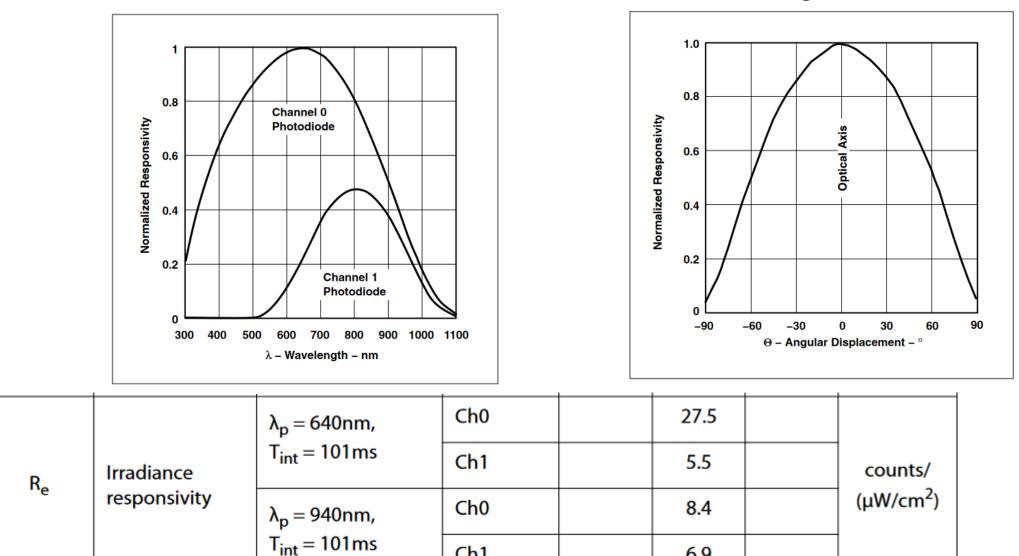


IR Sensors: TSOP38238 (IR Receiver)



19259

Visible sensors: TSL2561 (Intensity meter)



Ch1

6.9

14